


**ARCHITECTURAL** 



	LED WATTAGE CHART	
	16L	32L
700 milliamps	36w (4385-4720 Lumens)	71w (8770-9439 Lumens)
1050 milliamps	56w (6022-6482 Lumens)	106w (11797-12698 Lumens)

#### Form

- Elegant Rectilinear Extruded Aluminum Housing
- Corrosion Resistant Stainless Steel External Hardware
- Sleek, Low Profile Housing
- Spec Grade Performance
- Engineered For Optimum Thermal Management
- Anchor Base Plate For Easy Installation
- 8 Architectural Finishes Standard, RAL Colors Available

# Function

- Micro Optics IES Distributions T2, T3, T4, T5
- 0-10V Dimming Drivers THD @ Max Load < 15% Power factor @ Max Load < 0.95
- Amber, 2700K, 3000K, 3500K, 4000K, Or 5000K
- 16L to 32L LED Configuration
- 36-106 Watts (Single Head Wattage)
- CRI 70, 80, or 90
- Extruded Aluminum Heat Sink
- 5 Mils Powder Coat
- Aluminum Pole .250 Wall

### Reliability

- Silicone Micro Optics
- 5 Year Standard Warranty
- IP67 Optics
- Reduces Energy Consumption And Costs Up To 65%
- Dark Sky Approved

### **BUY AMERICAN**

To ensure the latest BAA/TAA/BABA Standards are being met, please select BAA, TAA, or BABA in the options section. Please contact the factory before placing an order for any NLS products requesting BAA (Buy American Act), TAA (Trade American Act), or BABA (Build America, Buy America).



**TRC-2 ORDERING GUIDE** 

Type:

\*Ordering information for Pole & Fixture

Cat#	Light Dist.	No. of LEDs	Milliamps	Kelvin Temp	Volts
Trac 2 <b>(TRC-2)</b>	Type 2 <b>(T2)</b>	16 <b>(16L)</b>	700 <b>(7)</b>	Amber 585-600nM <b>(AMBER)<sup>©</sup> </b>	120-277 <b>(UNV)</b>
	Type 3 <b>(T3)</b>	32 <b>(32L)</b>	1050 <b>(1)</b>	2700K, 70 CRI <b>(27K7)</b>	340-480 <b>(HV)</b>
	Type 4 <b>(T4)</b>			2700K, 80 CRI <b>(27K8)<sup>⊕</sup> </b>	
	Type 5 <b>(T5)</b>			3000K, 70 CRI <b>(30K7)<sup>©</sup></b> 3000K, 80 CRI	
				(30K8) <b>0 ⑤</b> 3500K, 80 CRI	
				(35K8) 4000K, 70 CRI	
				(40K7) 4000K, 80 CRI (40K8) <b>•</b>	
				5000K, 70 CRI <b>(50K7)</b>	
				5000K, 80 CRI <b>(50K8) ⊕</b>	
Config.	Color	Control Options	Options	Pole Height	
Single (SGL)	Bronze Textured (BRZ)	Nema 7-Pin Receptacle <b>(PE7)<sup>©</sup></b>	Marine Grade Finish <b>(MGF)</b>	10' <b>(10)</b>	
Double	White Textured (WHT)	Button Photocell	House Side Shield	12' <b>(12)</b>	
(D-180)	Smooth White Gloss	( <b>PC)</b> <sup><b>₫</b></sup> FSP-211 with	(HSS)  Rotated Optic Left	14' <b>(14)</b>	
MPF Triple (TRI) <sup>©</sup>	(SWT) Silver Textured	Motion Sensor ( <b>FSP-20)</b> 9'-20" Heights	(ROL)  Rotated Optic Right	16' <b>(16)</b>	
<b>├</b> MPF Quad <b>(QD)</b> ❷	(SVR)  Black Textured	(FSP-40) <sup>©</sup> 21'-40' Heights	( <b>ROR)</b> Buy American	No Pole <b>(NO)</b>	
Ŧ	( <b>BLK</b> ) Smooth Black	Custom Controls Integration ( <b>CCI)<sup>©</sup></b>	(BAA) <sup>©</sup> Trade American	Aluminum Pole .250 Wall Comes With 12" Anchor	
(MPF)	Gloss (SBK)	No Options (NO)	<b>(TAA)<sup>®</sup></b> Build America	Base 1" Thick, 1" Anchor Bolts	
Wall Maunt	Graphite Textured ( <b>GPH</b> )		Buy American <b>(BABA)</b> <sup>®</sup>		
Wall Mount ( <b>WM)</b>	Grey ( <b>GRY)</b>		No Options (NO)	Notes:	
	Custom (CS)			Oconsult Factory For Lead Time. Co MPF Mid Pole Fixture. Consult Fact Only Available When Ordering NLS Universal Voltage 120-277 3000k or lower must be selected to Dark-Sky Association certification. Please contact Factory for Custom requests (nLight, NX, WaveLinx, Crc Casambi, Dali II, Avi-On, or other co Turtle Safe	tory Pole  meet International  Control Integration estron, DMX/RDM, Synapse,



#### **ELECTRICAL**

- 120-277 Volts (UNV) or 347-480 Volts (HV)
- 0-10V dimming driver
- Driver power factor at maximum load is ≥ .95, THD maximum load is 15%
- LED Drivers Ambient Temp. Min is -40°C and Ambient Temp. Max ranges from 50°C to 55°C and, in some cases, even higher. Consult the factory for revalidation by providing the fixture catalog string before quoting and specifying it.
- · All drivers, controls, and sensors housed in enclosed compartment
- CRI 70, 80, or 90
- Color temperatures: Amber, 2700K, 3000K, 3500K, 4000K, 5000K
- · Surge Protection: 20KA supplied as standard.

#### CONSTRUCTION

- · Extruded Aluminum
- · Internal cooling fins
- · Corrosion resistant external hardware
- One-piece silicone gasket ensures water tight seal for electronics compartment
- Two-piece silicone Micro Optic system ensures IP67 seal around each PCB

#### **OPTIONS**

- NEMA 7-Pin Receptacle (PE7). Only available when ordering NLS pole.
- · PHOTO CELL (PC)
- · DIMMING CONTROL (FSP-20) (FSP-40)
- MARINE GRADE FINISH (MGF)—A multi-step process creating protective finishing coat against harsh environments. Chemically washed in a 5 stage cleaning system. Pre-baked, Powder coated 3-5 mils of Zinc Rich Super Durable Polyester Primer. Oven Baked. Finished Powder Coating of Super Durable Polyester Powder Coat 3-5 mil thickness.
- SHIELD (HSS)—House Side Shield is designed for full property line cut-off.
- ROTATED OPTICS (ROL) (ROR)

#### **CONTROL OPTIONS**

FSP-211 with Motion Sensor (FSP-XX)—Passive infrared (PIR) sensor providing multi-level control based on motion/daylight contribution.

- All control parameters adjustable via wireless configuration remote storing and transmitting sensor profiles.
- FSP-20 mounting heights 9-20 feet
- FSP-40 mounting heights 21-40 feet.
- Includes 5 dimming event cycles, 0-10V dimming with motion sensing, re-programmable in the field.
- · Motion sensor mounted to access cover
- FSIR-100 commissioning remote is required to change sensor settings. Please contact factory for ordering.
- NEMA 7-PIN RECEPTACLE (PE7)—An ANSI C136.41-2013 receptacle provides electrical and mechanical interconnection between photo control cell and luminaire. Dimming receptacle available two or four dimming contacts supports 0-10 VDC dimming methods or Digital Addressable Lighting Interface (DALI), providing reliable power interconnect.
- Controls Agnostic: Please contact factory for your preferred controls option. (nLight, NX, WaveLinx, Crestron, DMX/RDM, Synapse, Casambi, DALI II, Avi-On, or other control systems)

#### **FINISH**

- 3-5 mils electrostatic powder coat.
- NLS Lighting standard high-quality finishes prevent corrosion and protects against extreme environmental conditions

#### WARRANTY

Five-year limited warranty for drivers and LEDs.

#### OPTICS

Silicone optics high thermal stability and light output provide higher powered LEDs with minimized lumen depreciation. UV stability with scratch resistance increases exterior application durability. Silicone optics do not yellow, crack or brittle over time

### LISTINGS

- · Certified to UL 1598
- UL 8750
- CSA C22.2 No. 250.0
- · IP65/ IP67 Rated
- IK10 Rated

#### **BUY AMERICAN OPTION**

While all of the NLS Lighting products listed in this document qualify for the Buy America(n) Act of 1933, we reserve the right to change our listings without notice.

The information provided above is for general informational purposes only. We encourage you to consult legal professionals for advice particular to your projects concerning BAA, TAA, BABA or Buy America.

Additional NLS Products that meet BAA, TAA standards can be found at the following link:

https://nlslighting.com/buy-american/

























The information and specifications on this document are subject to change without any notification. All values are design, nominal, typical or prorated values when measured under internal and external laboratory conditions.



# **TRAC 2 LUMEN CHART**

					TI	RAC LUMEN	CHART						
PART NUMBER	T2	LM/W	BUG	Т3	LM/W	BUG	T4	LM/W	BUG	T5	LM/W	BUG	WATTS
TRC-2-16L-7-30K7	4,385	122	B1-U0-G1	4,409	122	B1-U0-G1	4,409	122	B1-U0-G1	4,495	125	B3-U0-G1	36
TRC-2-16L-7-40K7	4,604	128	B1-U0-G1	4,630	129	B1-U0-G1	4,630	129	B1-U0-G1	4,720	131	B3-U0-G1	36
TRC-2-16L-7-50K7	4,604	128	B1-U0-G1	4,630	129	B1-U0-G1	4,630	129	B1-U0-G1	4,720	131	B3-U0-G1	36
TRC-2-16L-1-30K7	6,022	108	B1-U0-G1	6,056	108	B1-U0-G1	6,056	108	B1-U0-G1	6,174	110	B3-U0-G1	56
TRC-2-16L-1-40K7	6,323	113	B1-U0-G1	6,359	114	B1-U0-G1	6,359	114	B1-U0-G1	6,482	116	B3-U0-G1	56
TRC-2-16L-1-50K7	6,323	113	B1-U0-G1	6,359	114	B1-U0-G1	6,359	114	B1-U0-G2	6,482	116	B3-U0-G1	56
TRC-2-32L-7-30K7	8,770	124	B2-U0-G2	8,819	124	B2-U0-G2	8,819	124	B2-U0-G2	8,990	127	B3-U0-G2	71
TRC-2-32L-7-40K7	9,208	130	B2-U0-G2	9,259	130	B2-U0-G2	9,259	130	B2-U0-G2	9,439	133	B3-U0-G2	71
TRC-2-32L-7-50K7	9,208	130	B2-U0-G2	9,259	130	B2-U0-G2	9,259	130	B2-U0-G2	9,439	133	B3-U0-G2	71
TRC-2-32L-1-30K7	11,797	111	B2-U0-G2	11,863	112	B2-U0-G2	11,863	112	B2-U0-G2	12,094	114	B4-U0-G2	106
TRC-2-32L-1-40K7	12,387	117	B2-U0-G2	12,456	118	B2-U0-G2	12,456	118	B2-U0-G2	12,698	120	B4-U0-G2	106
TRC-2-32L-1-50K7	12,387	117	B2-U0-G2	12,456	118	B2-U0-G2	12,456	118	B2-U0-G2	12,698	120	B4-U0-G2	106

3000k or lower must be selected to meet International Dark-Sky Association certification.

# **TRAC 2 LUMEN CHART HSS**

PART NUMBER	T2 HSS	LM/W	BUG	T3 HSS	LM/W	BUG	T4 HSS	LM/W	BUG	WATTS
TRC-2-16L-7-30K7	3,227	90	B1-U0-G1	3,120	87	B0-U0-G1	3,018	84	B0-U0-G1	36
TRC-2-16L-7-40K7	3,389	94	B1-U0-G1	3,276	91	B0-U0-G1	3,169	88	B0-U0-G1	36
TRC-2-16L-7-50K7	3,389	94	B1-U0-G1	3,276	91	B0-U0-G1	3,169	88	B0-U0-G1	36
TRC-2-16L-1-30K7	4,433	79	B1-U0-G1	4,285	77	B0-U0-G1	4,145	74	B1-U0-G1	56
TRC-2-16L-1-40K7	4,654	83	B1-U0-G1	4,499	80	B1-U0-G1	4,353	78	B1-U0-G1	56
TRC-2-16L-1-50K7	4,654	83	B1-U0-G1	4,499	80	B1-U0-G1	4,353	78	B1-U0-G1	56
TRC-2-32L-7-30K7	6,454	91	B1-U0-G1	6,239	88	B1-U0-G2	6,036	85	B1-U0-G2	71
TRC-2-32L-7-40K7	6,777	95	B1-U0-G2	6,551	92	B1-U0-G2	6,338	89	B1-U0-G2	71
TRC-2-32L-7-50K7	6,777	95	B1-U0-G2	6,551	92	B1-U0-G2	6,338	89	B1-U0-G2	71
TRC-2-32L-1-30K7	8,683	82	B1-U0-G2	8,394	79	B1-U0-G2	8,120	77	B1-U0-G2	106
TRC-2-32L-1-40K7	9,117	86	B1-U0-G2	8,813	83	B1-U0-G2	8,526	80	B1-U0-G2	106
TRC-2-32L-1-50K7	9,117	86	B1-U0-G2	8,813	83	B1-U0-G2	8,526	80	B1-U0-G2	106

	Lumen Maintenance Data								
Ambient Temperature	Drive Current	L90 Hours*	L70 Hours**	30,000 Hours*	50,000 Hours*	60,00 Hours*	100,000 Hours**		
25°C	Up to 700mA	58,000	173,000	95.7%	91.6%	89.6%	82.1%		
	1050mA	48,000	143,000	94.3%	89.5%	87.2%	78.5%		
*Reported extrapolations per IESNA TM-21 **Projected extrapolations per IESNA TM-21									

# **POLE EPA DATA**

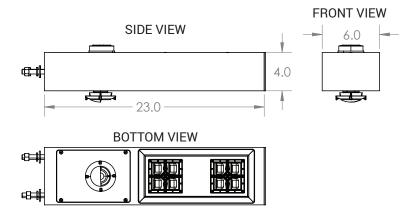
																													_	
Catalog Number	Shaft Length, ft	Wall thick- ness, in.	Shaft dim., in.	Base Plate, in.	Bolt Circle, in.	Bolts	80 mph	Max. wt. (lb)	90 mph		100 mph	Max. wt. (lb)	110 mph	Max. wt. (lb)				Max. wt., lb			140 mph					Max. wt., lb		Max. wt., lb		Max. wt., lb
TRAC-10-250-12BC-136	10	0.250	4x6	12" sq.	12	1"x36"	20.0	500	20.0	500	20.0	500	20.0	500	20.0	500	20.0	500	18.0	450	14.9	373	12.6	315	10.7	268	9.2	230	7.6	190
TRAC-12-250-12BC-136	12	0.250	4x6	12" sq.	12	1"x36"	20.0	500	20.0	500	20.0	500	20.0	500	18.9	473	17.1	428	14.0	350	11.5	288	9.4	235	7.7	193	6.5	163	5.3	133
TRAC-14-250-12BC-136	14	0.250	4x6	12" sq.	12	1"x36"	20.0	500	20.0	500	20.0	500	16.9	423	15.2	380	13.5	338	10.8	270	8.6	215	6.9	173	5.6	140	4.5	113	3.5	88
TRAC-16-250-12BC-136	16	0.250	4x6	12" sq.	12	1"x36"	20.0	500	20.0	500	16.6	415	12.9	323	11.4	285	10.0	250	7.8	195	6.0	150	4.4	110	3.5	88	2.4	60	1.8	



MODEL	WIDTH	DEPTH	LENGTH	WEIGHT
TRAC - 2	6"	4"	23"	16

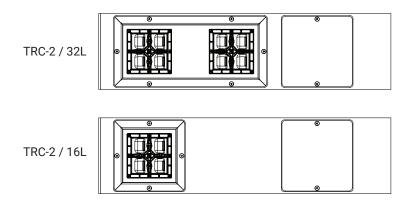
EPA	SGL	DBL				
	.8	1.5				

# **DIMENSIONS**



# **OPTICAL CONFIGURATIONS**

Rotatable Optics (ROR) Rotated Right, (ROL) Rotated Left options available. Optics field and factory rotatable.



# **LED KELVIN RANGE**



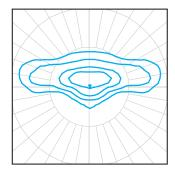







3000K 70 CRI

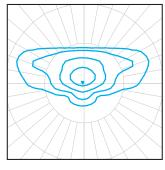
#### **IES DISTRIBUTIONS**





#### T2 Optic

The Type II distribution is used for narrow pathways and trails, narrow entrances of shopping centers, parking lots and office complex's.

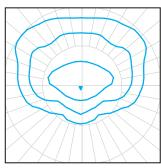





#### T3 Optic

The type III distribution is meant for roadway lighting, general parking areas and other areas where a larger area of lighting is required. Type III lighting needs to be placed to the side of the area, allowing the light to project outward and fill the area. This produces a filling light flow.

Type III light distributions have a preferred lateral width of 40 degrees. This distribution is intended for luminaires mounted at or near the side of medium width roadways or areas, where the width of the roadway or area does not exceed 2.75 times the mounting height.

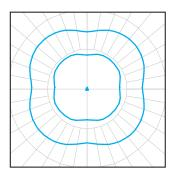





### T4 Optic

The type IV distribution produces a semicircular light meant for mounting on the sides of buildings and walls. It's best for illuminating the perimeter of parking areas and businesses. The intensity of the Type IV lighting has the same intensity at angles from 90 degrees to 270 degrees.

Type IV light distributions have a preferred lateral width of 60 degrees. This distribution is intended for side-of-road mounting and is generally used on wide roadways where the roadway width does not exceed 3.7 times the mounting height.





#### T5 Optic - Symmetrical


Type V produces a symmetrical distribution that has the same intensity at all angles. This distribution has a uniform symmetry of candlepower that is essentially the same at all lateral angles. It is meant for large, commercial parking lot lighting as well as areas where sufficient, evenly distributed light is necessary

#### SILICONE OPTICS

NLS Lighting Silicone Micro Optical System technology takes quality and performance to the highest level. Vandal resistant, superior clarity—Micro Optics have become the best and lasting solution in the industry.

# BENEFITS

- Produces superior 96% clarity
- · Heat resistant to 150° C, 50% higher than acrylic
- Ecologically friendly—no glare
- Vandal-resistant
- Does not brittle, crack, or yellow over time

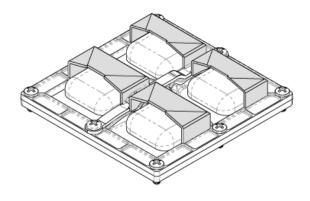




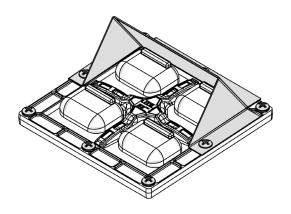
701 Kingshill Place, Carson, CA 90746 P: (310) 341-2037

nlslighting.com

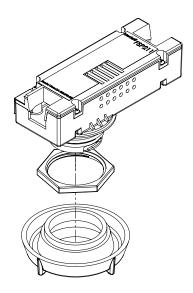
# **HOUSE SIDE SHIELD**



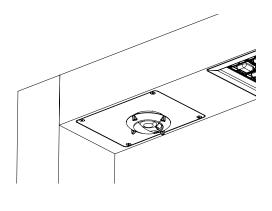
# AUTOMOTIVE HOUSE SIDE SHIELD



FSP-211



# Motion Sensor Placement



### **TRAC POLE**

#### **RECTANGULAR ALUMINUM POLE**

#### SHAFT

Rectangular Aluminum Pole (RAP) shaft (.250 Wall) is 6061 T6 Extruded Aluminum, 4 X 6 inch to provide a seamless transition into the Trac fixture. Poles have ground lug welded inside hand-hole opposite side of the pole extrusion. Pole Extrusion is conjoined to Anchor Base by welding internal and external to pole shaft. For custom configuration consult Factory.

#### **ANCHOR BOLTS**

All anchor bolts are fully hot dipped galvanized and come with two galvanized nuts and washers per bolt. Anchor bolts are not included for Custom Bolt Circle. Anchor Bolts are "J" style, with a 4" hook at the end for added strength.1" Anchor Bolts are 1" diameter x 36" long with a 4" long "J" hook.

#### **ANCHOR BASE**

Base plates are machined from 6061 Aluminum, 12" square, 1" thick with 1" anchor bolts.


#### HAND HOLE COVER AND POLE CAP

All poles come with removable machined aluminum pole cap. All poles caps are powder coated to match the pole. All base covers are made of aluminum and powder coated to match the pole. Hand Hole is constructed of 3"x 5" rectangular aluminum tubing which is welded to pole shaft for added strength. Hand Hole covers are provided with internal bridge support and also powder coated to match pole finish.

#### **FINISH**

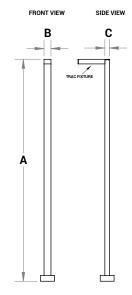
All poles have minimum 3 to  $5\,\mathrm{mils}$  powder coat finish. All poles are sandblasted prior to powder coat application.

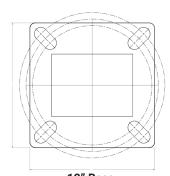
### **RECTANGULAR ALUMINUM POLE DETAIL**





<sup>\*</sup> Do NOT pour concrete referencing this drawing. Consult Factory.





12" Base
\*Consult Factory for Bolt Circle Template

	•
DIMEN- SION	RAP
A	10-16 ft. or Custom Height
В	6 in.
С	4 in.

<sup>\*</sup> Must Specify 4-Bolt Pattern.

<sup>\*</sup> Customer responsible for doing calculations if NLS pole is not ordered.