


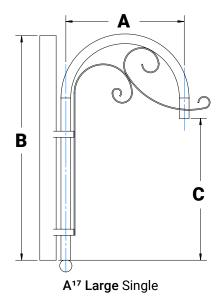
ARCHITECTURAL ARM 17

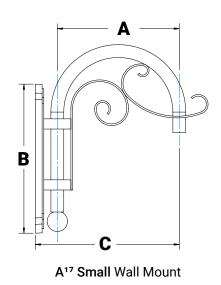
ARMS



Architectural Arm 17 is constructed of extruded aluminum tubing. Integrates with poles or tenons of 3-1/2", 4", 4-1/2", or 5" OD and is secured with 3/8" stainless steel Allen set screws.

Contact NLS for custom configuration or others mounting options. Arms are designed, tooled, fabricated and assembled in the USA.







A¹⁷ Wall Mount Cast Wall Plate

MODEL	A	В	С	EPA SGL	EPA DBL	EPA WM
A17-S	17 in.	20 in.	21 in. Ø	.60	.93	.43
A17-L	26 in.	38 in.	34.75 in. Ø	.95	1.41	_

MODEL	ALUMINUM	STEEL
A17-S	11.33 lbs	33.02 lbs
A17-L	17.70 lbs	51.55 lbs





ARCHITECTURAL ARM 17 ORDERING GUIDE

Cat#	Mounting	Pole Diameter	Color	
Architectural Arm 17 Small (A17-S)	Single (SGL)	3-1/2" Round OD (312R)	Bronze Textured (BRZ)	
Architectural Arm 17 Large (A17-L)	Double 180° (D180)	4" Round OD (4R)	White Textured (WHT)	
(A17-L)	Wall Mount	4-1/2" Round OD (412R)	Smooth White Gloss (SWT)	
	(WM)	5" Round OD (5R)	Silver Metallic (SVR)	
			Black Textured (BLK)	
			Smooth Black Gloss (SBK)	
			Graphite Textured (GPH)	
			Grey Textured (GRY)	
			Green Textured (GRN)	
			Hunter Green Textured (HGN)	
			Custom (CS)	

Notes:

